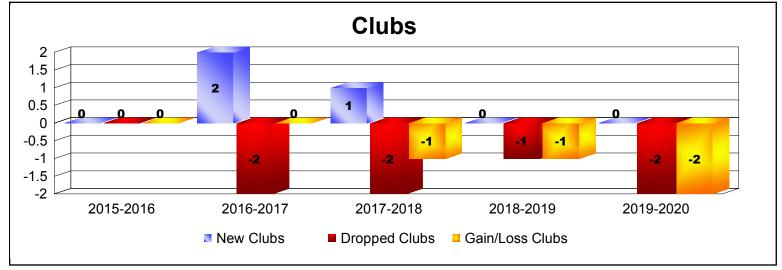
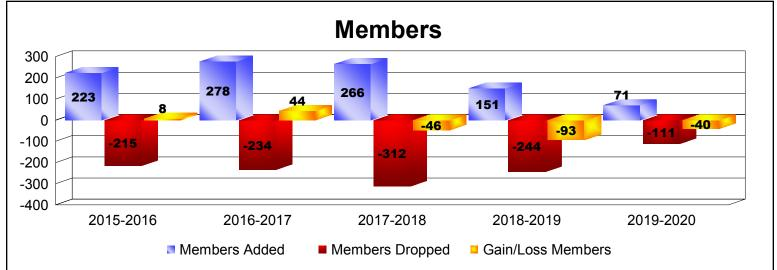
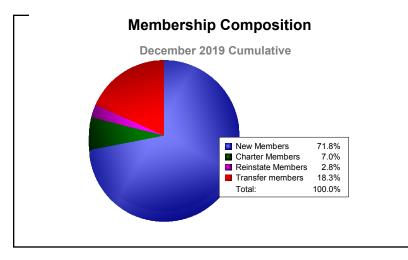
District 19 C

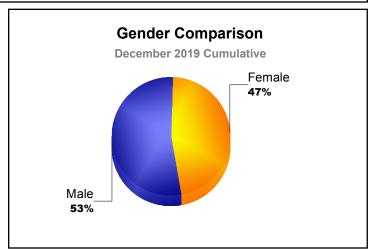
As of December 2019 Cumulative

Year	New Clubs	Dropped Clubs	Gain/ Loss Clubs	New Members	Charter Members	Reinstate Members	Transfer Members	Total Member Added	Total Members Dropped	Gain/ Loss Members
2015-2016	0	0	0	194	2	12	15	223	-215	8
2016-2017	2	-2	0	186	65	14	13	278	-234	44
2017-2018	1	-2	-1	190	35	6	35	266	-312	-46
2018-2019	0	-1	-1	128	1	11	11	151	-244	-93
2019-2020	0	-2	-2	51	5	2	13	71	-111	-40
Average	1	-1	-1	150	22	9	17	198	-223	-25









MBR0065 Page 1 of 1 1/6/2020 4:31:35AM